ENROLLMENT SUMMARY BY DEGREE

Credit Enrollment and Full-Time Equivalent (FTE) Enrollment

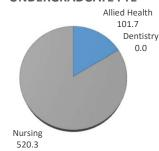
LEVEL/COLLEGE	HEADCOUNT			ENROLLMENT CREDIT ^a		FULL-TIME EQUIV b
LEVEL/COLLEGE	тот	Male	Female	Credit	Clock	Enrollment Total
UNDERGRADUATE	534	85	449	3729	0	622.0
Allied Health	108	20	88	610	0	101.7
Dentistry	0	0	0	0	0	0.0
Nursing	426	65	361	3119	0	520.3
HEALTH PROFESSIONAL	1922	549	1372	26491	104410	4411.0
Allied Health	851	182	669	17181	0	2862.8
Dentistry	245	107	137	1767	0	294.2
Medicine -MD	336	179	157	3502	104410	580.5
Medicine -PA	221	35	186	2839	0	473.4
Nursing	152	12	140	621	0	103.3
Pharmacy	80	24	56	466	0	77.7
Public Health	37	10	27	115	0	19.2
rubiic neatti	3/	10	21	113	U	19.2
GRADUATE COLLEGE (MS, PhD)	247	101	145	782	0	130.3
Allied Health	12	1	11	31	0	5.2
Dentistry	19	8	11	86	0	14.3
Graduate -CTS	13	7	5	26	0	4.3
Medicine	147	61	86	474	0	79.0
Nursing	8	1	7	31	0	5.2
Pharmacy	13	6	7	39	0	6.5
Public Health	35	17	18	95	0	15.8
TOTAL OUHSC	2717	740	1975	31034	104410	5168.6
Allied Health	971	203	768	17822	0	2969.6
Dentistry	264	115	148	1853	0	308.5
Graduate -CTS	13	7	5	26	0	4.3
Medicine	704	275	429	6815	104410	1132.9
Nursing	586	78	508	3771	0	628.8
Pharmacy	93	30	63	505	0	84.2
Public Health	72	27	45	210	0	35.0
Norman Inter-Campus	7	2	5	23	0	3.8
Non-Degree	7	3	4	9	0	1.5

Prepared by the Office of Institutional Research using census data collected on June 7, 2024

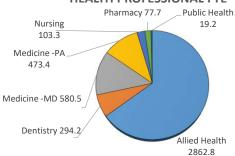
Summer 2024

University of Oklahoma Health Sciences Center

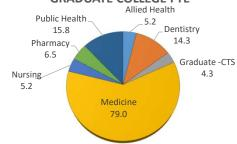
UNDERGRADUATE FTE



HEALTH PROFESSIONAL FTE



GRADUATE COLLEGE FTE



^a Most OUHSC programs award semester hour credits representing an hour of class (lecture) or three hours of laboratory work each week for an academic semester. Programs awarding credit in clock hours (as reflected in the table above) have been converted to semester hour credits for ease of comparison (clock hours/30).

^b Full-Time Equivalent enrollment for Fall and Spring semesters is calculated by dividing Graduate and Professional enrollment credit hours by 12, the Undergraduate enrollment credit hours by 15. Full-Time Equivalent enrollment for Summer semesters is calculated by dividing enrollment credit hours for all levels by 6.